## Final assessment: Animals classes 1-2-3

Scuola primaria Roletto - ITALY


## Partner animals made with toilet rolls

## Poster with habitats in which placing the animals





**CLASS 1:** What is it? Where does it live? What colour is it?



**MATCHING ANIMALS WITH NAMES** 




HOW CAN WE GROUP THE PARTNER ANIMALS? FIND CRITERIA CLASS 2



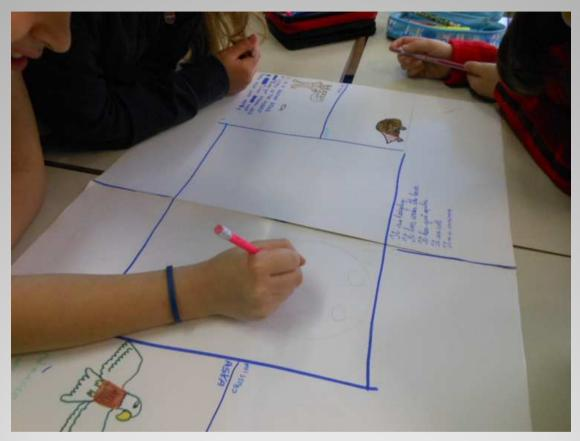
..HABITAT...FOOD...SIZE...BODY...
DANGEROUS...




**GROUPING AND NAMING** 




Class 3 - PLACEMAT
each student draws one of the partner
animals in its own space one the placemat





Each student writes a description of his animal and reads it to the group. Then the group agrees upon a common «crazy» animal that must have a part of the body of each of the four animals...and start drawing it in the center of the placemat.






They colour the animal, write a description and present it to the class.






They also give a name to the animal





They also give a name to the new animal





IT IS A DEPSE


IT HAS GOT A BEAR BODY

IT HAS GOT A STORE HEAD

IT HAS GOT A LYNX'S TAIL

IT HAS GOT DUCK'S LEGS
IT HAS GOT A DUCK'S WINGIT HAS GOT A STORK'S WINGIT CAN CLIMB ON ROOFS

IT LIVES IN THE FOREST



## Making a final memory game Class 4

3	4
with small dots.	I hibernate in Winter
I've got a big mouth and small sharp teeth.	
6	7
I fly to Africa at the end of each summer	I have antlers. I can swim and run long distances
	I am grey-brown with small dots. I've got a big mouth and small sharp teeth.  6  I fly to Africa at the end of

	_	
8 I work day and night	I eat grass, berries and tree bark	My favourite food is rabbit
11		
My collar is white and		
my tail is white and black.		